TIDE PREDICTIONS FOR CENTRE ISLAND

JULY - 2018 AUSTRALIAN CENTRAL STANDARD TIME

SUNDAY	MONDAY	TUESDAY	WEDNESDAY	THURSDAY	FRIDAY	SATURDAY
1 0541 1.88 0927 1.74 1442 2.09 2302 0.40	**2** 0614 1.86 1002 1.71 1525 2.08 2337 0.41	**3** 0647 1.83 1038 1.67 1609 2.06	**4** 0014 0.44 0722 1.80 1126 1.62 1654 2.01	**5** 0050 0.49 0758 1.78 1228 1.56 1741 1.94	**6** 0125 0.57 0834 1.79 1338 1.46 ◐ 1834 1.82	**7** 0159 0.67 0907 1.81 1450 1.32 1939 1.68

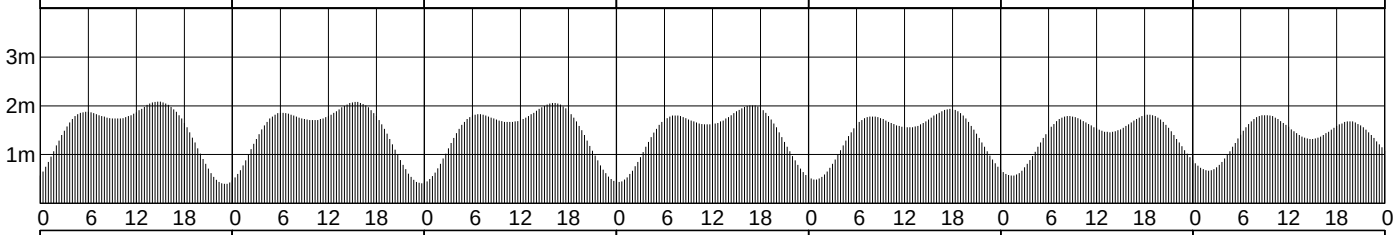

8 0232 0.82 0937 1.86 1559 1.14 2102 1.55	**9** 0305 0.99 1005 1.92 1706 0.93 2252 1.49	**10** 0338 1.18 1034 1.97 1808 0.72	**11** 0045 1.54 0414 1.38 1104 2.02 1906 0.52	**12** 0208 1.66 0457 1.56 1137 2.06 2001 0.36	**13** 1215 2.11 2052 0.23 ●	**14** 0412 1.87 0655 1.77 1302 2.15 2143 0.16

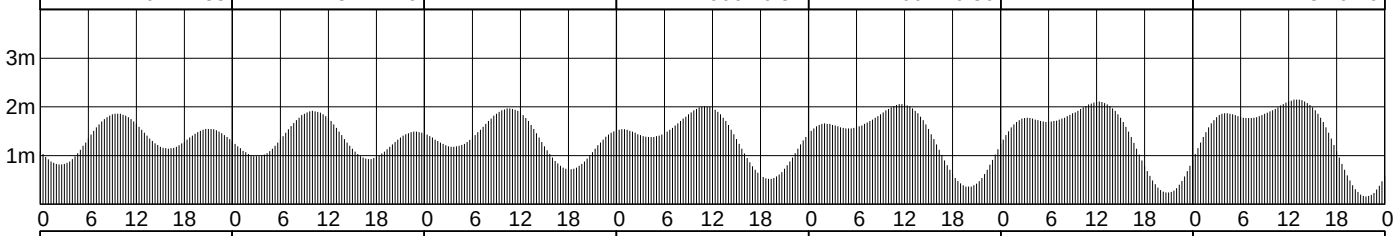

15 0501 1.92 0803 1.78 1401 2.20 2232 0.13	**16** 0546 1.93 0911 1.73 1510 2.23 2320 0.16	**17** 0628 1.92 1018 1.65 1621 2.25	**18** 0006 0.25 0708 1.90 1128 1.53 1726 2.22	**19** 0050 0.39 0744 1.90 1242 1.39 1830 2.12	**20** 0133 0.58 0821 1.94 1357 1.24 ◑ 1939 1.96	**21** 0214 0.80 0859 2.00 1513 1.08 2100 1.78

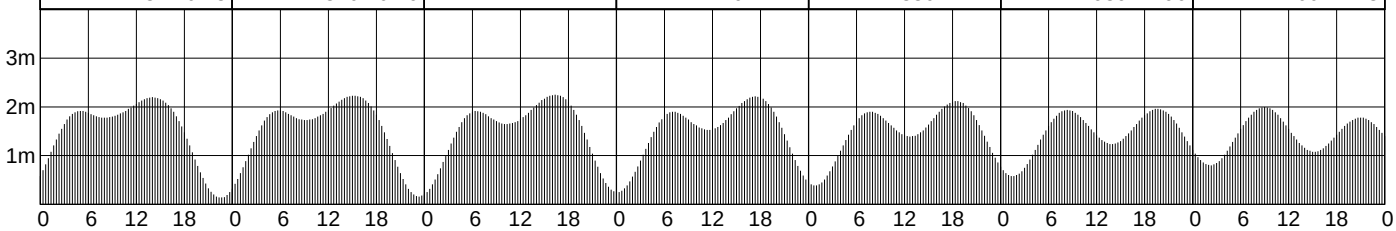

22 0251 1.05 0937 2.06 1630 0.92 2234 1.65	**23** 0320 1.29 1013 2.10 1745 0.77	**24** 0013 1.60 0333 1.48 1047 2.12 1850 0.64	**25** 0153 1.63 0335 1.62 1116 2.12 1941 0.54	**26** 1148 2.12 2022 0.48	**27** 0402 1.77 0603 1.75 1227 2.11 2059 0.44	**28** 0423 1.82 0735 1.75 1311 2.10 ○ 2133 0.41

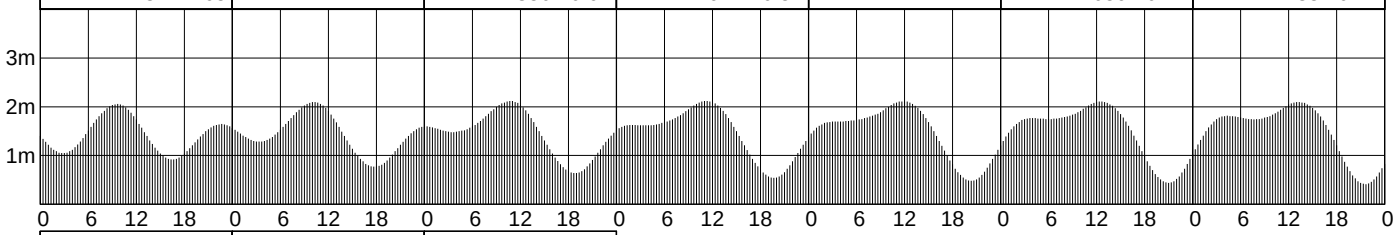

29 0449 1.84 0830 1.71 1358 2.10 2209 0.40	**30** 0518 1.83 0909 1.66 1442 2.12 2243 0.41	**31** 0546 1.81 0943 1.60 1524 2.12 2316 0.44

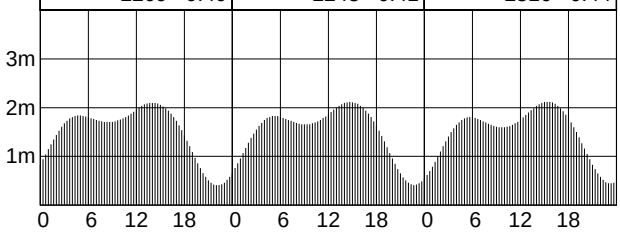

© **Copyright:** Commonwealth of Australia 2016, Bureau of Meteorology

Disclaimer: These tide predictions are supplied in good faith and believed to be correct.
No warranty is given in respect to errors, omissions, or suitability for any purpose.