TIDE PREDICTIONS FOR CHARLES POINT PATCHES

FEBRUARY - 2018 AUSTRALIAN CENTRAL STANDARD TIME

SUNDAY	MONDAY	TUESDAY	WEDNESDAY	THURSDAY	FRIDAY	SATURDAY
				1 0027 2.42 0601 6.38 1238 0.53 1901 7.40	**2** 0109 2.04 0649 6.66 1320 0.50 1940 7.52	**3** 0149 1.78 0733 6.76 1400 0.70 2015 7.46

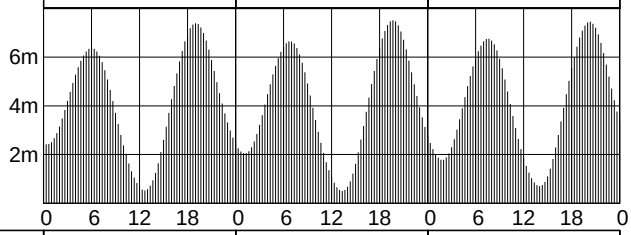

4 0229 1.66 0816 6.68 1436 1.11 2049 7.24	**5** 0307 1.67 0859 6.41 1509 1.66 2120 6.90	**6** 0345 1.82 0942 6.00 1541 2.27 2150 6.47	**7** 0424 2.07 1028 5.54 1612 2.89 2219 5.99	**8** 0508 2.37 1123 5.09 1651 3.48 2252 5.50	**9** 0608 2.66 1246 4.79 1759 3.96 2337 5.01	**10** 0739 2.80 1459 4.88 2029 4.14

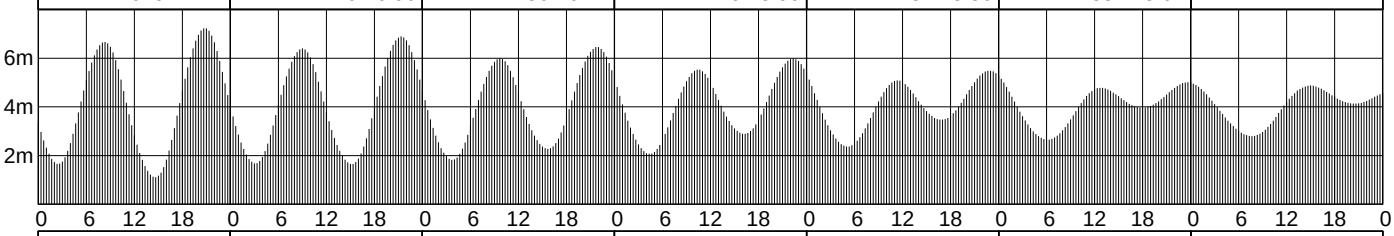

11 0115 4.65 0911 2.69 1617 5.28 2218 3.84	**12** 0325 4.68 1015 2.42 1702 5.72 2309 3.45	**13** 0428 4.96 1100 2.10 1738 6.11 2344 3.08	**14** 0509 5.31 1137 1.77 1810 6.45	**15** 0014 2.77 0544 5.67 1209 1.49 1839 6.71	**16** 0043 2.49 0616 6.01 1240 1.27 1906 6.89	**17** 0111 2.24 0649 6.31 1309 1.15 1932 7.00

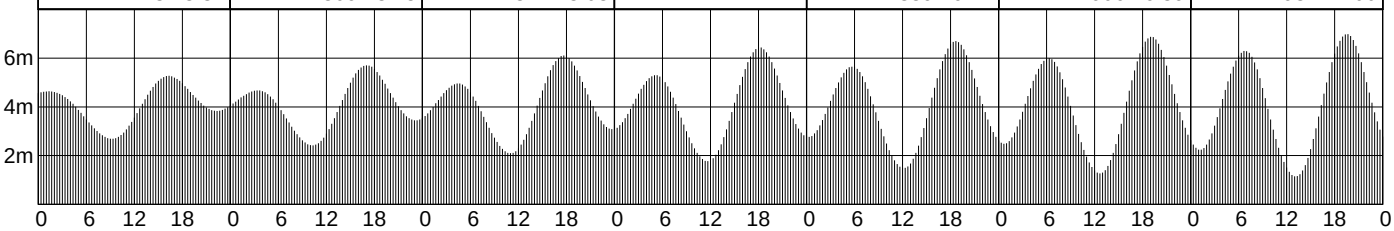

18 0139 2.03 0722 6.51 1337 1.15 1958 7.03	**19** 0208 1.85 0757 6.59 1405 1.30 2022 6.98	**20** 0238 1.74 0833 6.53 1433 1.58 2046 6.85	**21** 0308 1.71 0913 6.33 1502 1.98 2112 6.63	**22** 0341 1.78 0956 6.00 1534 2.49 2140 6.32	**23** 0418 1.94 1047 5.61 1614 3.06 2214 5.92	**24** 0510 2.17 1157 5.24 1712 3.64 2300 5.45

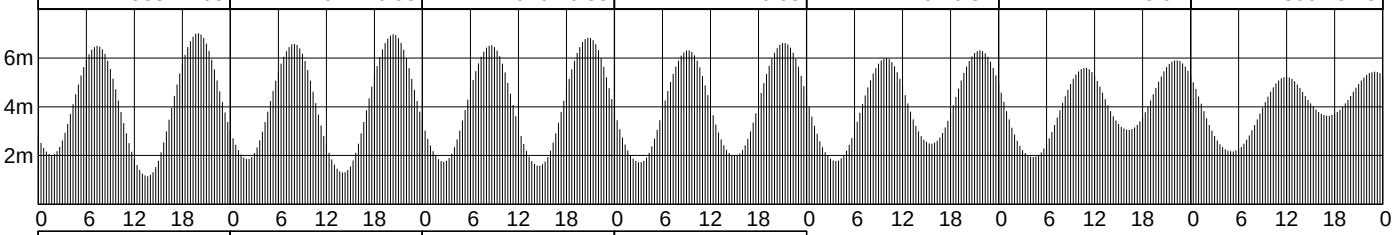

25 0633 2.38 1340 5.11 1908 4.04	**26** 0021 5.01 0827 2.32 1530 5.46 2130 3.84	**27** 0237 4.96 0954 1.96 1637 6.01 2244 3.28	**28** 0411 5.41 1055 1.51 1724 6.54 2332 2.68

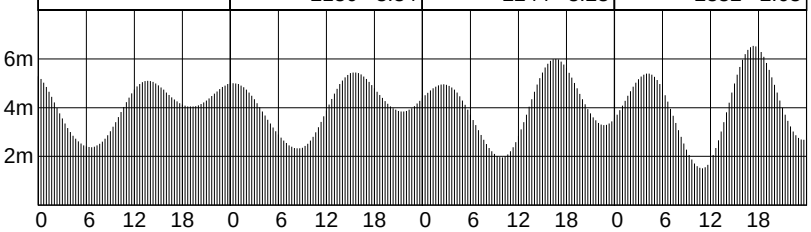

© **Copyright:** Commonwealth of Australia 2016, Bureau of Meteorology

Disclaimer: These tide predictions are supplied in good faith and believed to be correct.
No warranty is given in respect to errors, omissions, or suitability for any purpose.