TIDE PREDICTIONS FOR CENTRE ISLAND

MARCH - 2021 AUSTRALIAN CENTRAL STANDARD TIME

SUNDAY	MONDAY	TUESDAY	WEDNESDAY	THURSDAY	FRIDAY	SATURDAY
	1 0222 2.83 1007 0.91 1651 2.39 2105 2.00	**2** 0321 2.84 1037 1.00 1713 2.43 2202 1.83	**3** 0414 2.80 1106 1.13 1736 2.49 2301 1.64	**4** 0508 2.71 1134 1.32 1759 2.57	**5** 0000 1.44 0607 2.58 1202 1.55 1820 2.66	**6** 0100 1.26 0717 2.42 1225 1.81 ◐ 1844 2.75

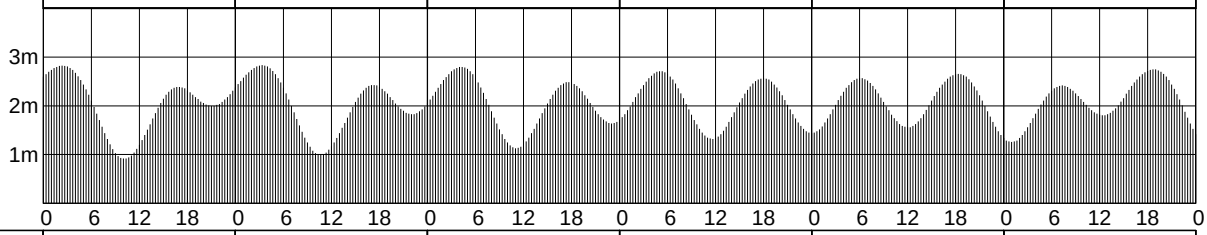

7 0202 1.11 0845 2.28 1239 2.05 1915 2.82	**8** 0311 1.01 1100 2.25 1228 2.23 1959 2.85	**9** 0432 0.96 2056 2.85	**10** 0558 0.92 2202 2.83	**11** 0710 0.90 1602 2.47 1828 2.46 2313 2.80	**12** 0806 0.91 1543 2.46 1931 2.31	**13** 0031 2.78 0852 0.95 1554 2.45 ● 2017 2.14

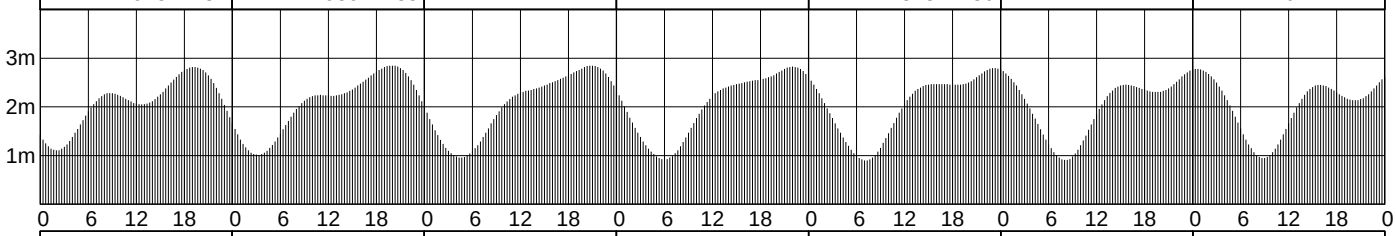

14 0149 2.77 0928 1.02 1613 2.46 2102 1.98	**15** 0252 2.74 0957 1.12 1632 2.48 2145 1.84	**16** 0340 2.68 1023 1.23 1651 2.51 2228 1.71	**17** 0419 2.59 1046 1.36 1706 2.53 2309 1.59	**18** 0457 2.48 1106 1.51 1718 2.56 2348 1.46	**19** 0538 2.37 1120 1.66 1732 2.59	**20** 0026 1.34 0626 2.26 1126 1.80 1749 2.60

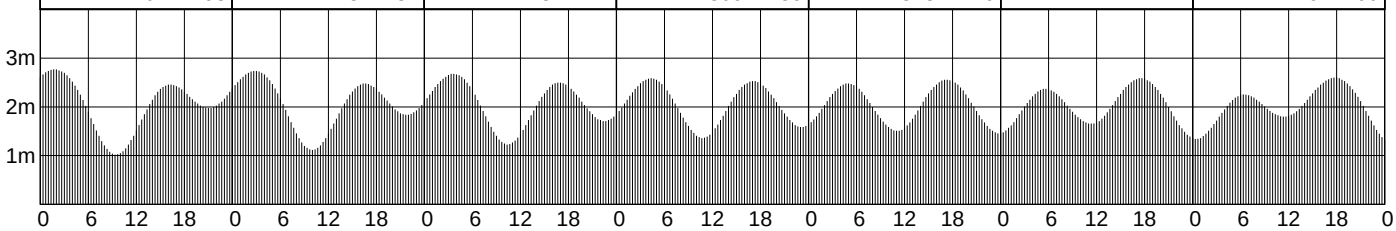

21 0106 1.23 0725 2.15 1130 1.93 1809 2.61	**22** 0149 1.15 0852 2.07 ◑ 1127 2.03 1836 2.61	**23** 0241 1.10 1921 2.59	**24** 0350 1.07 2029 2.58	**25** 0510 1.03 2140 2.57	**26** 0626 0.97 1457 2.26 1726 2.22 2251 2.56	**27** 0726 0.93 1459 2.26 1836 2.09

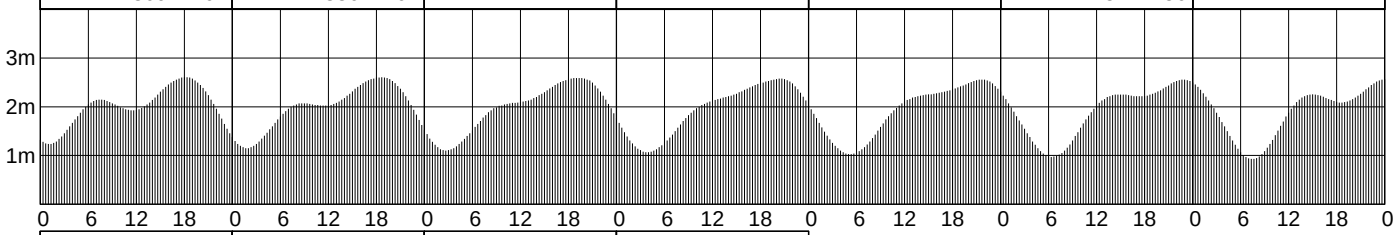

28 0005 2.57 0813 0.92 1510 2.26 1929 1.93	**29** 0123 2.60 0851 0.97 1528 2.29 ○ 2018 1.73	**30** 0234 2.63 0924 1.07 1550 2.34 2109 1.50	**31** 0336 2.64 0956 1.22 1613 2.40 2202 1.26

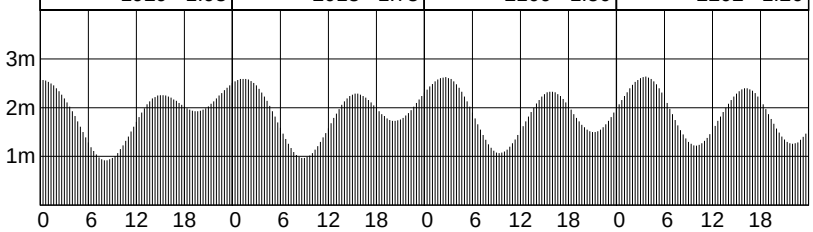

© **Copyright:** Commonwealth of Australia 2020, Bureau of Meteorology

Disclaimer: These tide predictions are supplied in good faith and believed to be correct.
No warranty is given in respect to errors, omissions, or suitability for any purpose.