
Remote Towns Jobs Profile YIRRKALA

2017



Filled Jobs



306

FILLED

2014 2011 2017

289 **FILLED** 343 **FILLED**

340 **FILLED AND VACANT**

JOBS

0.5 **JOBS**

PER WORKING AGE PERSON

Job Vacancies



2017 2011 2014

12 VACANT

29 34 **VACANT VACANT**



JOBS VACANT



Private vs **Public Jobs**

5 Government Agencies 101 Filled Jobs

DOWN FROM 16 BUSINESSES

IN 2014

10 Private Sector Businesses 205 Filled

TOP 5 Industries by Filled Jobs





22% **EDUCATION AND TRAINING**



2

GENERAL

11% PUBLIC ADMINISTRATION **AND SAFETY**



8% RETAIL **TRADE**

6% **HEALTH CARE** AND SOCIAL **ASSISTANCE**

TOP 5 Vacancies by Occupation



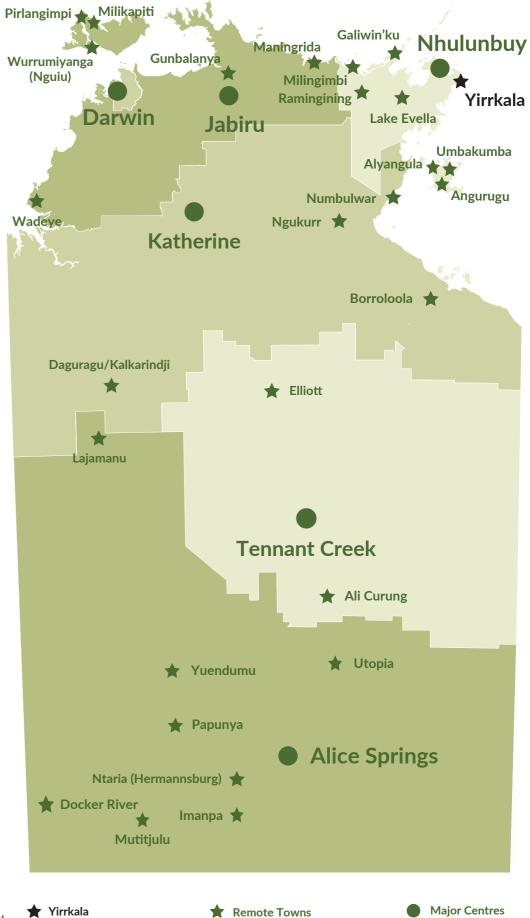
TEACHER'S







ABORIGINAL AND TORRES STRAIT PRIMARY SCHOOL ISLANDER HEALTH WORKER





TOP 6 Filled Jobs by Occupation

Remote Towns Jobs Profile **YIRRKALA**



PARK RANGER



HANDYPERSON





ABORIGINAL AND TORRES STRAIT

ISLANDER HEALTH WORKER

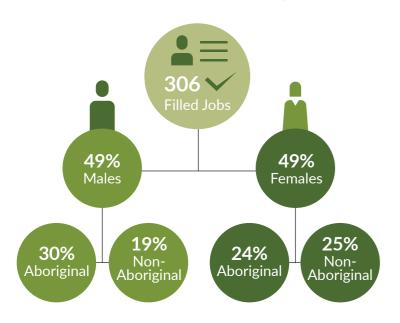


GENERAL



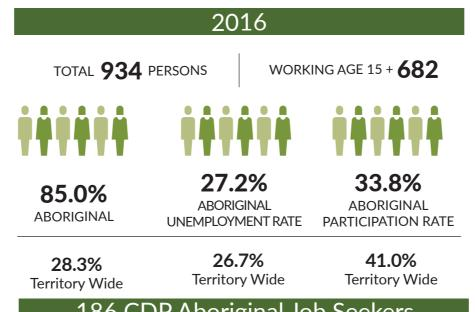
PRIMARY SCHOOL **TEACHER**

Workforce Composition

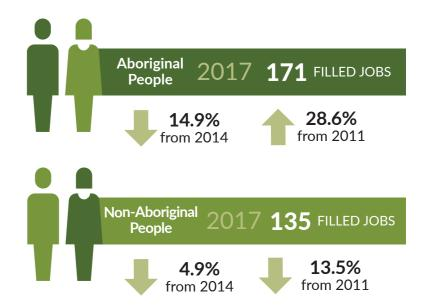


Population

2017



Jobs Over Time



186 CDP Aboriginal Job Seekers

120

100

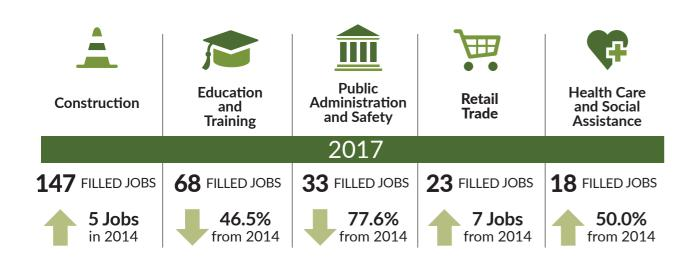
80

60

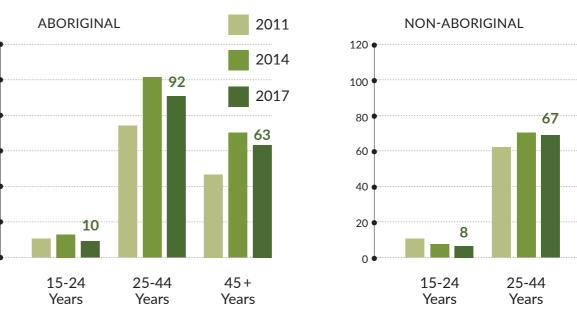
40

20

Industry Jobs Growth (TOP 5)



Jobs by Age Group



For more detailed information see the full Remote Towns Jobs Profile at nt.gov.au/jobsprofile



45+

Years

2011

2014

2017