Remote Towns Jobs Profile UTOPIA



Pirlangimpi Milikapiti

Darwin

Daguragu/Kalkarindji

*

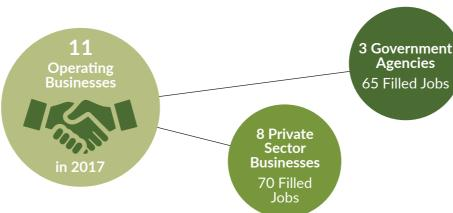
★ Lajamanu

Wurrumiyanga (Nguiu)

Wadeye

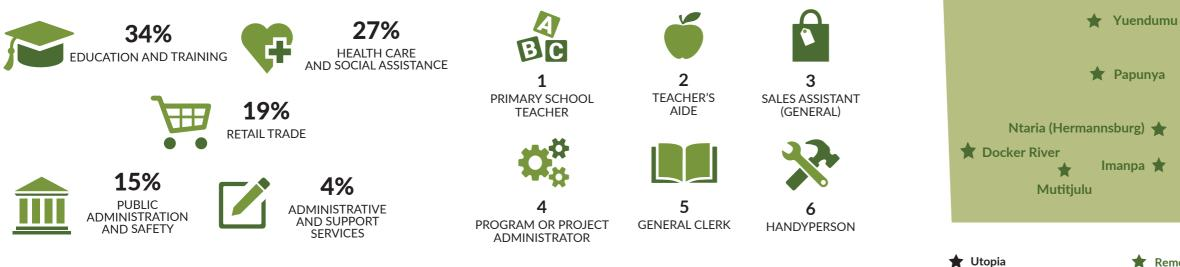


Private vs Public Jobs



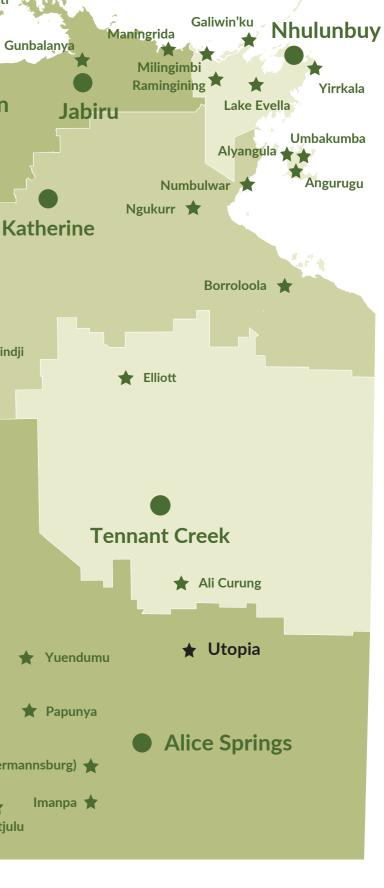
<u>TOP 5</u> Industries by Filled Jobs

TOP 6 Filled Jobs by Occupation



DEPARTMENT OF TRADE, BUSINESS AND INNOVATION

nt.gov.au/jobsprofile





Major Centres

Remote Towns

Remote Towns Jobs Profile UTOPIA





Job Vacancies



1 IN 5 JOBS VACANT







3

AIDE



1 REGISTERED NURSE NEC

Jobs by Age Group

HANDYPERSON

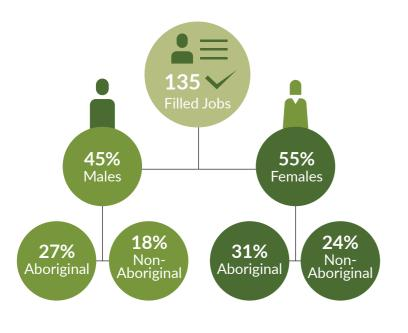
2

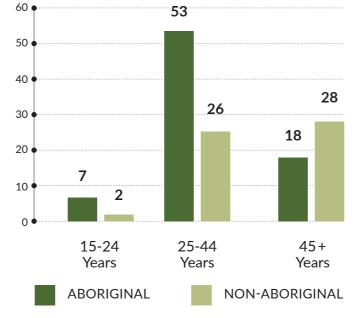
TEACHER'S COMMUNITY

WORKER

TOTAL 517 PERSONS	
<u> <u></u></u>	ļ,
90.3% Aboriginal	J UNEM
9.7% NON-ABORIGINAL	NOI UNEM
28.3% TERRITORY WIDE	TER
53 CDP Ab	

Workforce Composition





For more detailed information see the full Remote Towns Jobs Profile at nt.gov.au/jobsprofile

DEPARTMENT OF TRADE, BUSINESS AND INNOVATION

nt.gov.au/jobsprofile

TOP 6 Vacancies by Occupation



5 **GENERAL CLERK**



Population 2016

WORKING AGE 15 + **350**

74.6% ABORIGINAL MPLOYMENT RATE

0.0% ON-ABORIGINAL MPLOYMENT RATE 69.3% ABORIGINAL PARTICIPATION RATE

93.0% NON-ABORIGINAL PARTICIPATION RATE

26.7% RRITORY WIDE

41.0% TERRITORY WIDE

original Job Seekers

