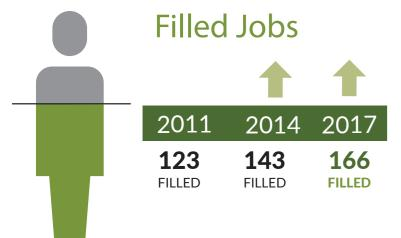
# Remote Towns Jobs Profile LAKE EVELLA

2017











29% RETAIL TRADE



25%
PUBLIC ADMINISTRATION
AND SAFETY







9%
HEALTH CARE
AND SOCIAL
ASSISTANCE

# **TOP 5** Vacancies by Occupation



2



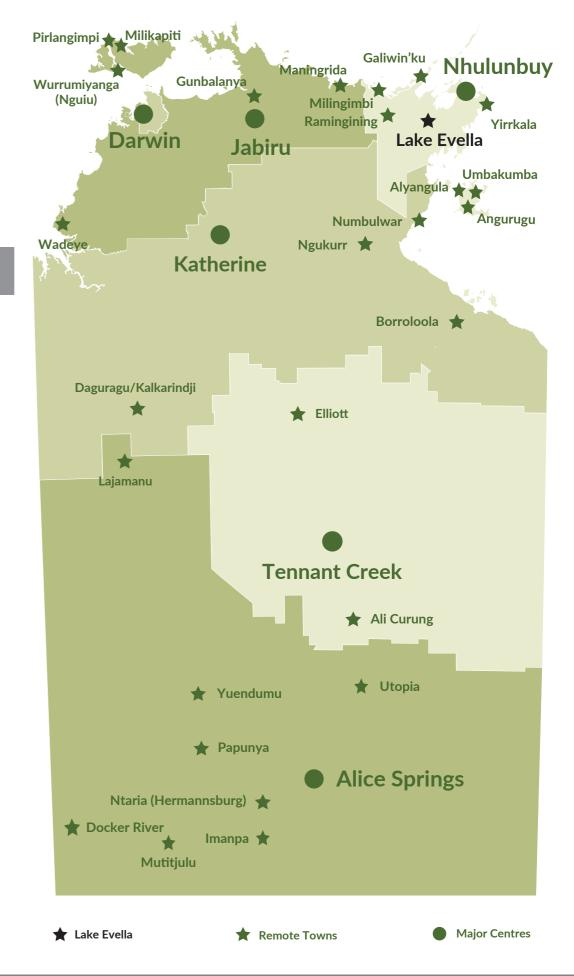
2 3
BUILDER'S GENERAL CLERK
LABOURER



4
ABORIGINAL AND TORRES STRAIT
ISLANDER HEALTH WORKER



SECONDARY SCHOOL TEACHER





# Remote Towns Jobs Profile LAKE EVELLA

2017

## TOP 6 Filled Jobs by Occupation









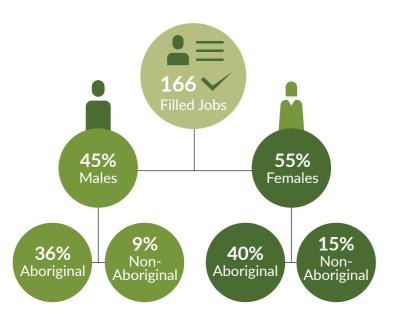
**FAMILY SUPPORT** PROGRAM OR PROJECT **WORKER ADMINISTRATOR** 



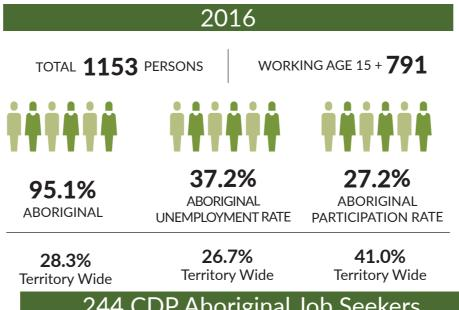
**HANDYPERSON** 




**Workforce Composition** 



#### **Population**

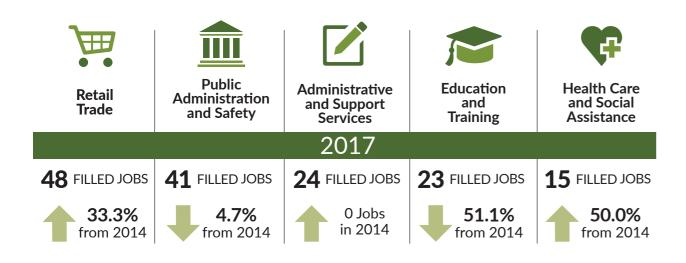


#### **Jobs Over Time**

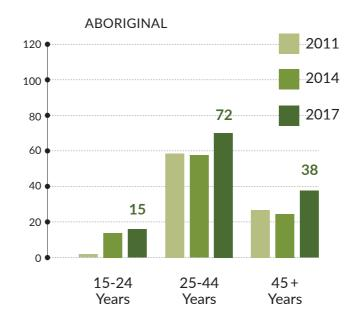


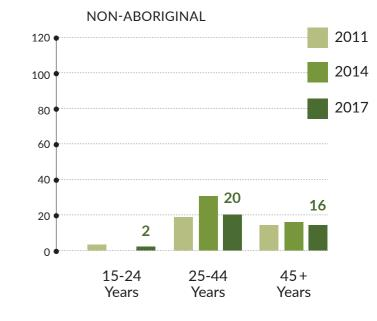
244 CDP Aboriginal Job Seekers

#### Industry Jobs Growth (TOP 5)



### Jobs by Age Group





For more detailed information see the full Remote Towns Jobs Profile at nt.gov.au/jobsprofile

