
Remote Towns Jobs Profile **GUNBALANYA**

2017



Filled Jobs



2017 2011 2014

217 **FILLED**

245 **FILLED**

230 **FILLED**

273

FILLED AND VACANT JOBS

> 0.3 **JOBS**

PER WORKING AGE PERSON

Job Vacancies



28 43 9 **VACANT VACANT VACANT**



1 IN 7 **JOBS VACANT**



Public Jobs

7 Government Agencies 123 Filled Jobs

10 Private Sector **Businesses** 107 Filled **UP FROM** 15 BUSINESSES IN 2014

Private vs





10%

TOP 5 Industries by Filled Jobs



TRADE

16% RETAIL

WHOLESALE

14% **EDUCATION**



ARTS AND RECREATION



TOP 5 Vacancies by Occupation



ABORIGINAL AND TORRES STRAIT ISLANDER HEALTH WORKER



HANDYPERSON



GENERAL CLERK

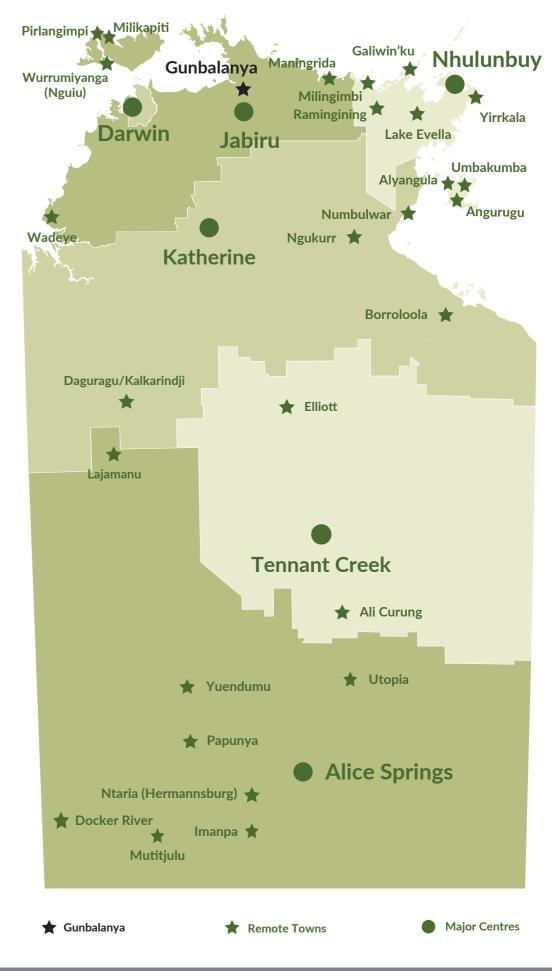


COMMUNITY

WORKER



SALES ASSISTANT (GENERAL)





Remote Towns Jobs Profile GUNBALANYA

2017

TOP 6 Filled Jobs by Occupation





HANDYPERSON



COMMUNITY

WORKER



PRIMARY SCHOOL

TEACHER

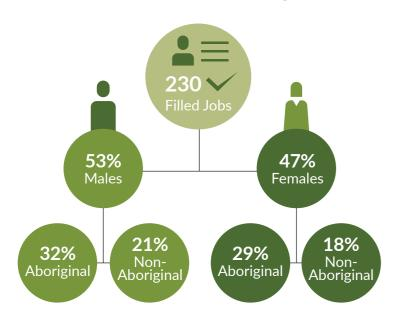


PARK RANGER

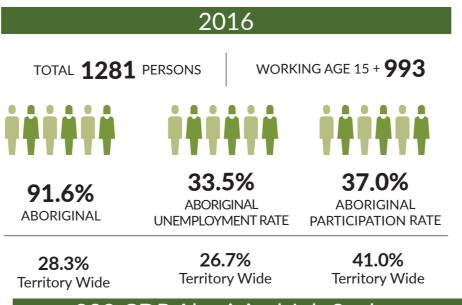


6 GENERAL CLERK

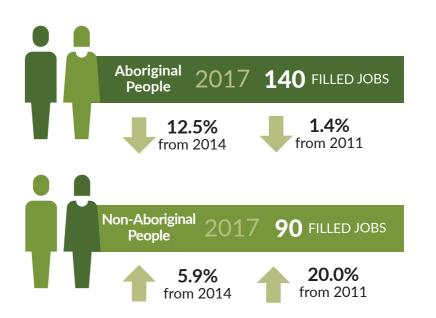
Workforce Composition



Population

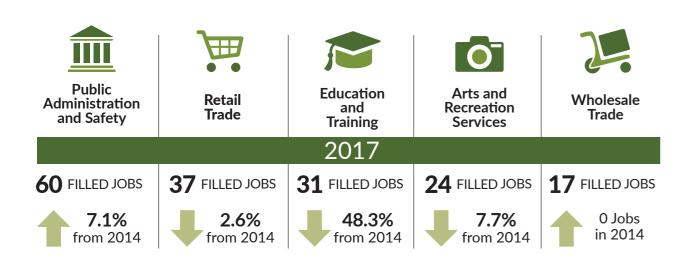


Jobs Over Time

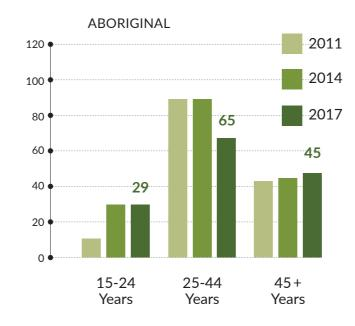


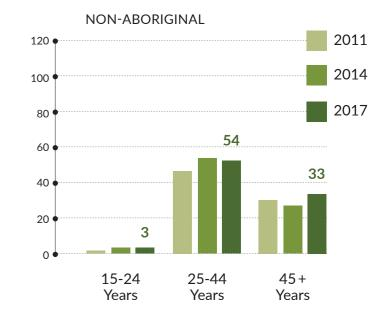
339 CDP Aboriginal Job Seekers

Industry Jobs Growth (TOP 5)



Jobs by Age Group





For more detailed information see the full Remote Towns Jobs Profile at nt.gov.au/jobsprofile

