
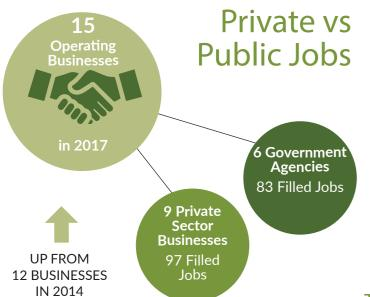
Remote Towns Jobs Profile ANGURUGU









TOP 5 Industries by Filled Jobs



25% EDUCATION AND TRAINING



22% CONSTRUCTION



16% RETAIL TRADE



12%
HEALTH CARE
AND SOCIAL
ASSISTANCE

TOP 5 Vacancies by Occupation



•

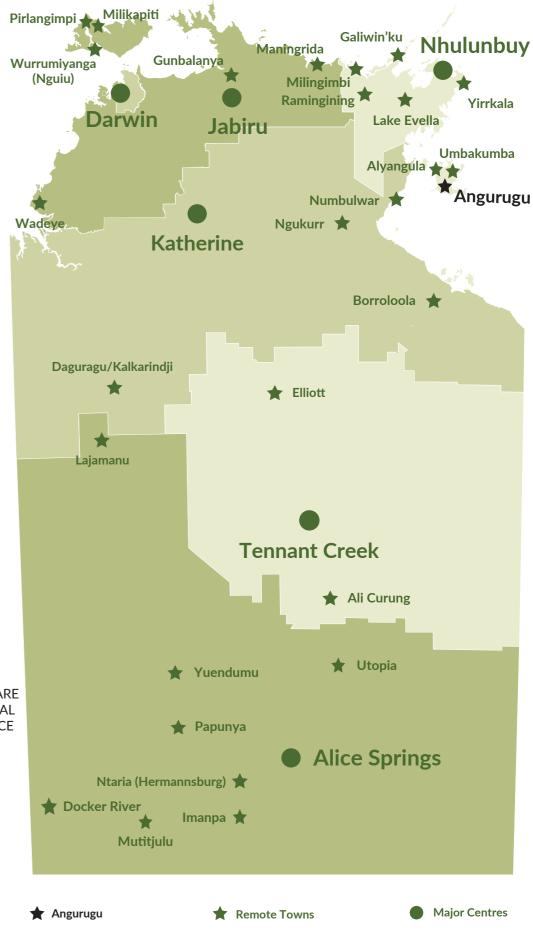
2
ABORIGINAL AND TORRES STRAIT
ISLANDER HEALTH WORKER



3 4
PRIMARY SCHOOL GENERAL CLERK
TEACHER



5 HANDYPERSON





Remote Towns Jobs Profile ANGURUGU

2017

TOP 6 Filled Jobs by Occupation



COMMUNITY WORKER











3 4
DL GENERAL CLERK BUILDER'S
LABOURER

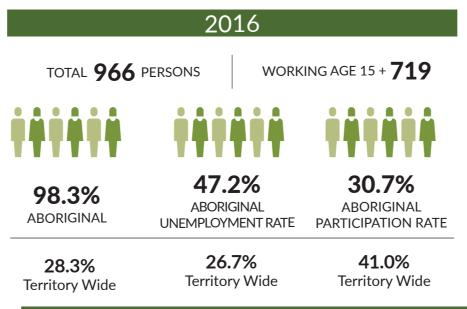
4 5
DER'S YOUTH WORKER

6 SALES ASSISTANT (GENERAL)

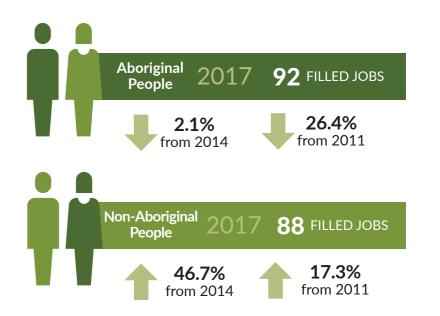
Workforce Composition



Population

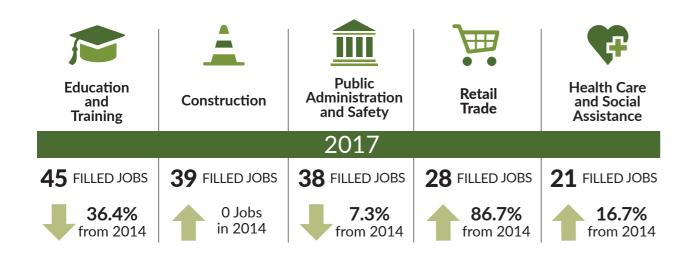


Jobs Over Time

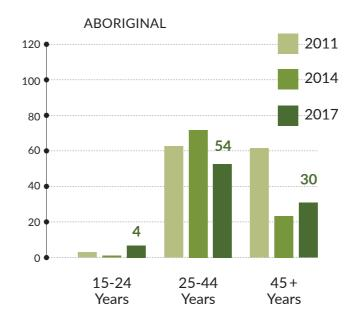


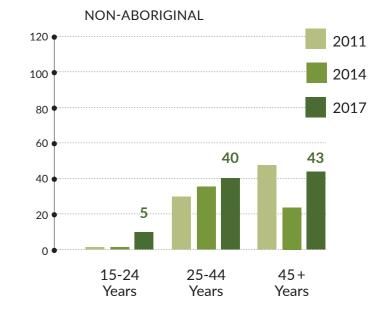
228 CDP Aboriginal Job Seekers

Industry Jobs Growth (TOP 5)



Jobs by Age Group





For more detailed information see the full Remote Towns Jobs Profile at nt.gov.au/jobsprofile

