TIDE PREDICTIONS FOR NATIVE POINT

JUNE - 2020 AUSTRALIAN CENTRAL STANDARD TIME

SUNDAY	MONDAY	TUESDAY	WEDNESDAY	THURSDAY	FRIDAY	SATURDAY
	1 0102 4.23 0708 2.40 1344 4.90 2030 2.08	**2** 0234 4.58 0833 2.49 1440 5.03 2123 1.51	**3** 0340 5.08 0941 2.45 1528 5.19 2208 0.96	**4** 0434 5.60 1037 2.35 1613 5.36 2249 0.54	**5** 0519 6.03 1125 2.22 1655 5.48 2329 0.30	**6** 0600 6.34 1209 2.11 1736 5.52 ○

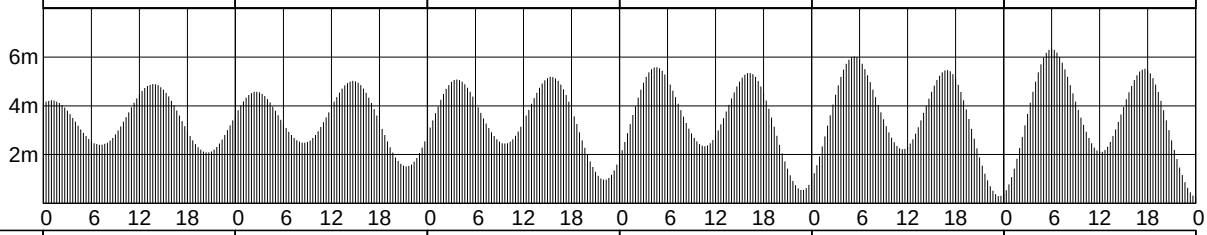

7 0007 0.25 0640 6.47 1250 2.05 1817 5.46	**8** 0045 0.38 0718 6.43 1330 2.09 1856 5.31	**9** 0123 0.66 0756 6.22 1410 2.23 1935 5.07	**10** 0159 1.03 0836 5.89 1451 2.44 2013 4.76	**11** 0236 1.45 0917 5.50 1536 2.68 2054 4.42	**12** 0314 1.87 1000 5.11 1629 2.88 2143 4.09	**13** 0354 2.29 1050 4.78 1748 2.93 ◐ 2253 3.80

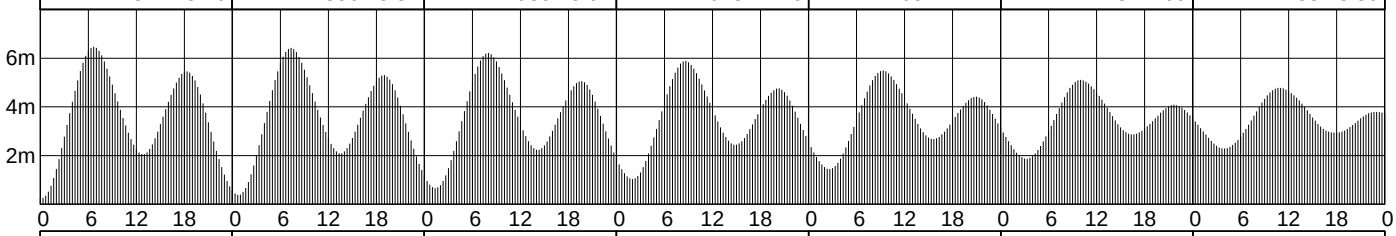

14 0444 2.66 1150 4.57 1916 2.77	**15** 0052 3.74 0554 2.97 1253 4.47 2014 2.48	**16** 0223 3.96 0726 3.14 1345 4.46 2056 2.14	**17** 0319 4.28 0842 3.15 1427 4.50 2130 1.81	**18** 0402 4.65 0940 3.05 1508 4.59 2202 1.51	**19** 0438 5.04 1028 2.88 1549 4.71 2233 1.24	**20** 0513 5.42 1112 2.66 1630 4.85 2308 1.00

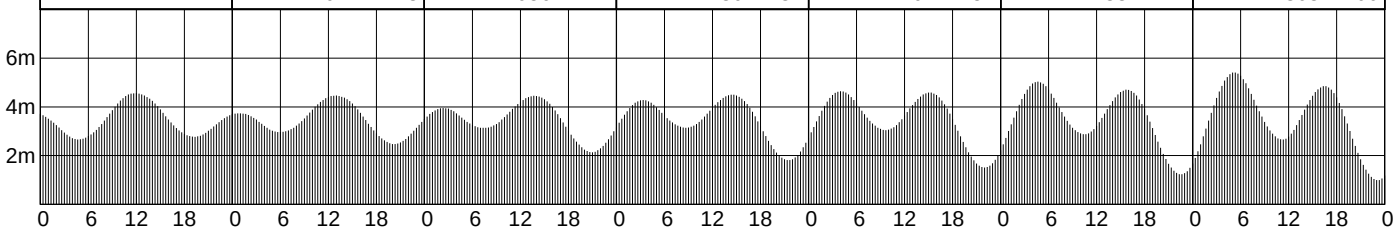

21 0548 5.76 1153 2.44 1712 5.01 ● 2344 0.80	**22** 0626 6.02 1233 2.27 1754 5.16	**23** 0024 0.65 0704 6.17 1313 2.18 1836 5.27	**24** 0106 0.58 0744 6.19 1353 2.16 1918 5.30	**25** 0148 0.63 0824 6.09 1434 2.22 2003 5.23	**26** 0232 0.83 0907 5.88 1519 2.29 2051 5.04	**27** 0316 1.18 0951 5.60 1610 2.35 2146 4.76

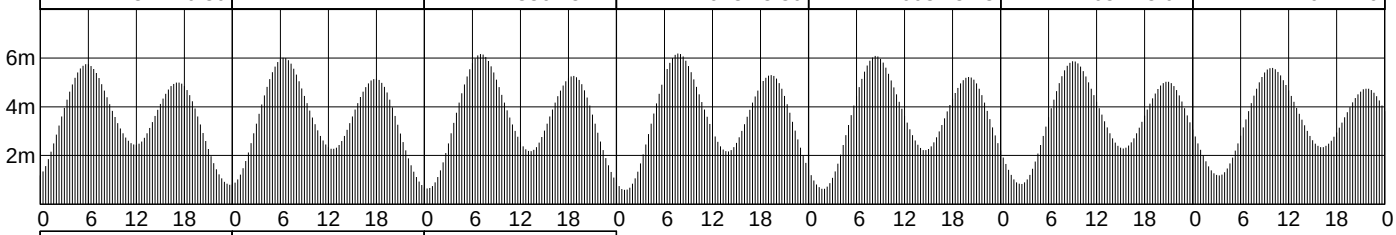

28 0404 1.66 1038 5.31 1711 2.32 ◑ 2258 4.47	**29** 0501 2.22 1132 5.04 1828 2.15	**30** 0038 4.38 0618 2.73 1236 4.85 1943 1.81

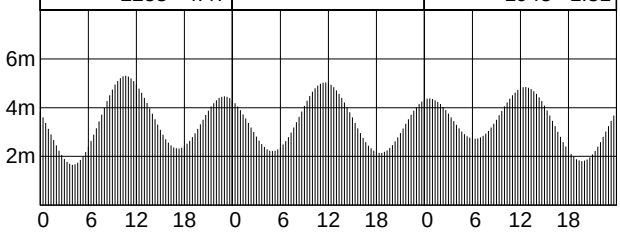

© **Copyright:** Commonwealth of Australia 2020, Bureau of Meteorology

Disclaimer: These tide predictions are supplied in good faith and believed to be correct.
No warranty is given in respect to errors, omissions, or suitability for any purpose.