## 21 Remote Towns Jobs Profile SUMMARY

2011 to 2017

25%

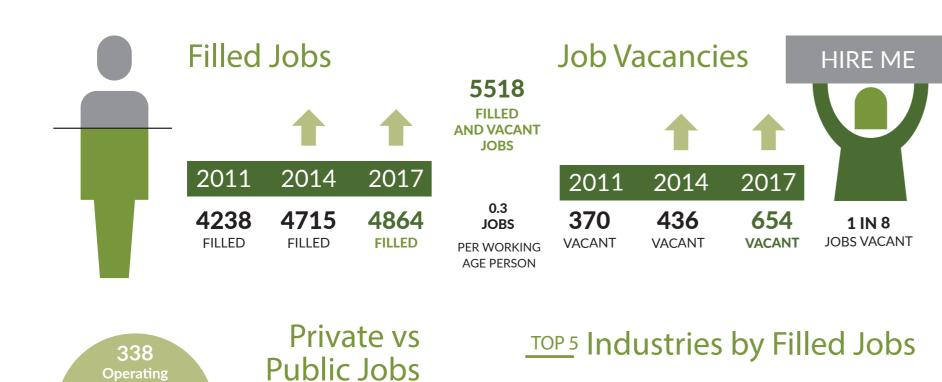
**PUBLIC ADMINISTRATION** 

AND SAFETY

18%

**RETAIL** 

**TRADE** 







12%

**HEALTH CARE** 

AND SOCIAL

**ASSISTANCE** 

20%

123

Government

Agencies 1773 Filled

Jobs

215 Private

Sector Businesses

3091 Filled

**UP FROM** 

330 BUSINESSES IN 2014

# 21 Remote Towns Jobs Profile SUMMARY



#### TOP 6 Filled Jobs by Occupation



PRIMARY SCHOOL





**HANDYPERSON** 



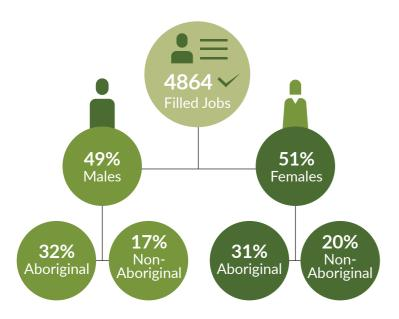
**TEACHER'S** 



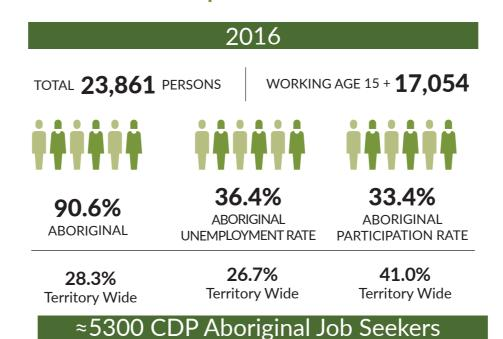
**COMMUNITY** 




**Workforce Composition** 



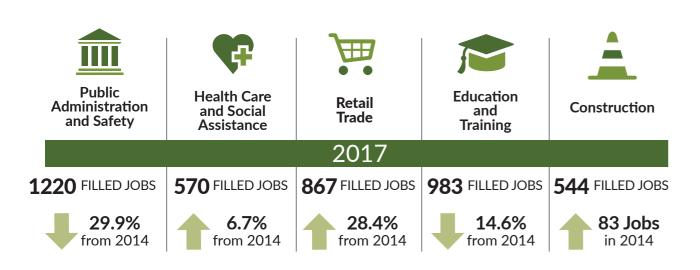
#### **Population**



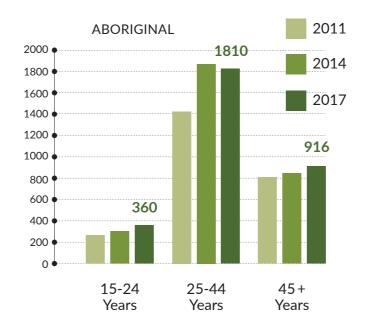
#### Jobs Over Time

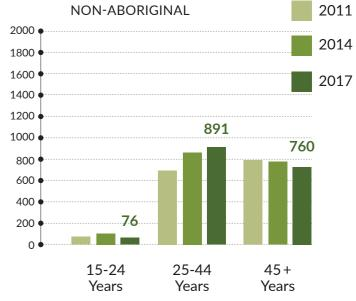


### Industry Jobs Growth (TOP 5)



Jobs by Age Group





For more detailed information see the full Remote Towns Jobs Profile at nt.gov.au/jobsprofile

