
Remote Towns Jobs Profile **ELLIOTT**

2017



2017

120

FILLED AND VACANT JOBS

0.5 **JOBS** PER WORKING

AGE PERSON

Job Vacancies



2011 2017 2014 22

TOP 5 Industries by Filled Jobs

14 **VACANT** VACANT VACANT



1 IN 5 **JOBS VACANT**



Public Jobs

Agencies 57 Filled Jobs

39% **PUBLIC ADMINISTRATION**

14%

CONSTRUCTION



11%

RETAIL

TRADE

16% **EDUCATION AND TRAINING**

8% **ADMINISTRATIVE AND** SUPPORT SERVICES



TOP 5 Vacancies by Occupation



ABORIGINAL AND TORRES STRAIT ISLANDER HEALTH WORKER



2 **GARDEN LABOURER**



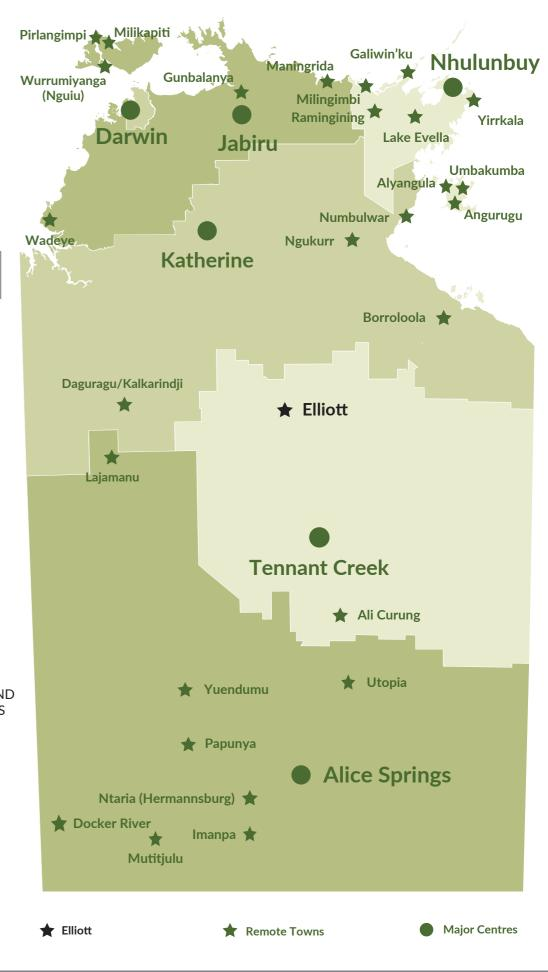
NOXIOUS WEEDS AND PEST INSPECTOR



HANDYPERSON



FAMILY SUPPORT





Remote Towns Jobs Profile **ELLIOTT**

2017

TOP 6 Filled Jobs by Occupation





TEACHER



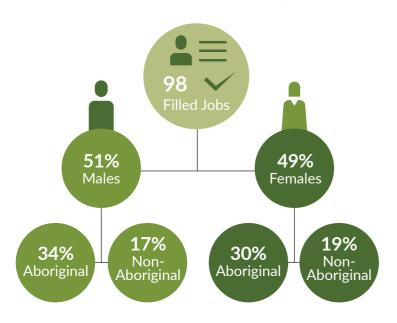




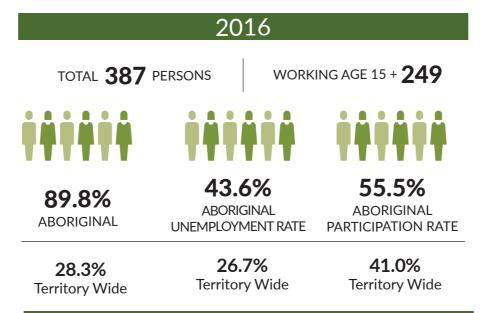




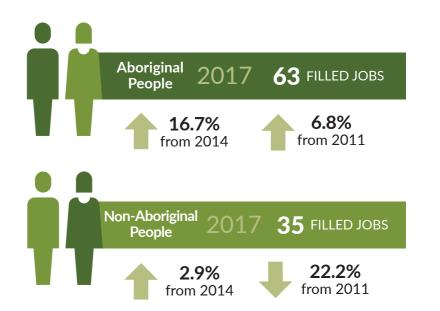
Workforce Composition



Population




Jobs Over Time

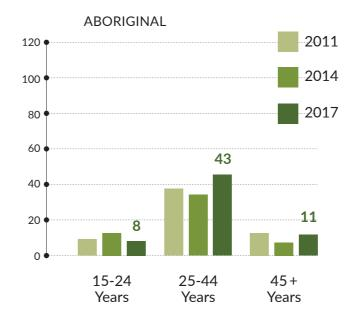


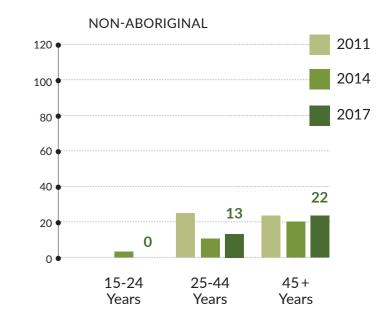
25 CDP Aboriginal Job Seekers

Industry Jobs Growth (TOP 5)



Jobs by Age Group





For more detailed information see the full Remote Towns Jobs Profile at nt.gov.au/jobsprofile

